

## **GENERAL INFORMATION**

Customer:

Original Manufacturer:

Serial Number:

Location of Installation:

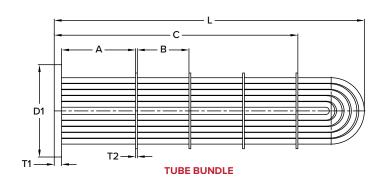
	SHELL		TUBES					
MAWP	psi at	°F	MAWP	psi at	°F			
MDMT	°F at	psi	MDMT	°F at	psi			
Service or Duty			Service or Duty					
Double or Single	e Wall		Number of Tube	e Passes				

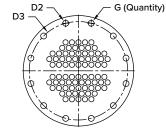
Special Requirements:

MATERIALS OF CONSTRUCTION								
Tubesheet		Tubes						
Baffle/Support		Gaskets						
Studs/Nuts		Other						

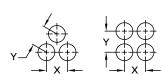
TUBES									
Diameter		Wall Thickness		Quantity					
Number of Rows		First Row C-C		Last Row C-C					

	DIMENSIONAL MEASUREMENTS													
D1		T2		В		L		D3		D4		F	Х	
T1		А		С		D2		G		E		D5	Y	

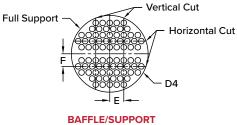




TUBESHEET WITH BOLT HOLES



TUBE PITCH



TUBESHEET WITHOUT BOLT HOLES